

Riverby® Top-mount Kitchen Sink K-5871-1A2

Features

- 33-inch minimum base cabinet width.
- Single bowl.
- 9-inch depth.
- Single faucet hole.
- Bowl slopes 2 degrees toward drain to minimize water pooling.
- Offset drain increases workspace in the sink and storage space underneath.
- Includes K-6239 colander with integral cutting board and K-6237 left-hand bottom sink rack.



KOHLER® enameled cast iron.

Installation

Top-mount

Recommended Products/Accessories

K-6237 Left-Bowl Sink Rack K-6255 Right-Bowl Sink Rack K-8801 Sink Strainer K-8799 Sink Strainer

Optional Products/Accessories

K-6194 Utility Rack With Soaking Cup K-6246 Cutting Board K-11352 Disposal Flange with Stopper K-9000 P-Trap

Included Components

Product consists of:

K-6239 Colander with Cutting Board K-6237 Left-Bowl Sink Rack



Codes/Standards

ASME A112.19.1/CSA B45.2

KOHLER® Enameled Cast Iron Kitchen Sink Lifetime Limited Warranty

See website for detailed warranty information.

Available Colors/Finishes

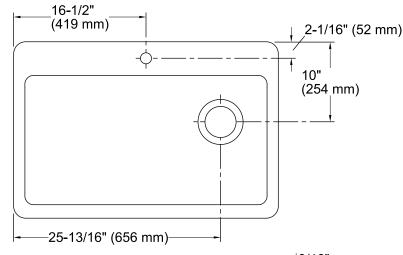
Color tiles intended for reference only.

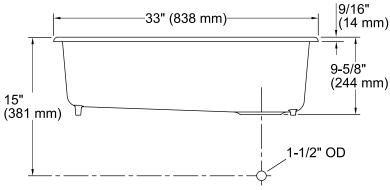
Color	Code	Description
	0	White
	FF	Sea Salt™
	96	Biscuit
	47	Almond
	FD	Cane Sugar™
	95	Ice™ Grey
	G9	Sandbar
	K4	Cashmere
	KA	Black 'n Tan
313	7	Black Black™

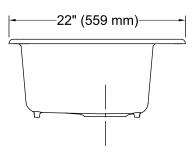




Riverby® Top-mount Kitchen Sink K-5871-1A2







Technical Information

All product dimensions are nominal.

Bowl configuration: Single
Installation: Top-mount
Min. base cabinet 33" (838 mm)

width:

Bowl area (Only): Length: 30-1/4" (768 mm)

Width: 15-13/16" (402 mm)

Bowl depth: 9" (229 mm)

Number of deck holes: 1

Faucet hole(s): 1-3/8" (35 mm)
Drain hole: 3-7/8" (98 mm)

Template: 1166727-7, required, included

Notes

Install this product according to the installation instructions.

NOTICE: Countertop manufacturer or cutter must use the cut-out template provided with the product, or a current one provided by Kohler Co. (call 1-800-4-KOHLER). Kohler Co. is not responsible for cutout errors when the incorrect cut-out template is used.

